Doc No: TEA 3/3/7/2 F-004 Revision No: 1

Effective Date: 01.07.2017

Page No: 1 of 4
Approved by:

REPORTING PERIOD: 11 - 20 MARCH 2018





ISSUE No.: 17 SEASON: 2017/18 RELEASED: 26/03/2018

CONTENTS

0 01 (1 - 1 - 1 - 1 - 1 - 1 - 1 - 1 - 1 - 1
HIGHLIGHTS1
CONTENTS1
RAINFALL SYNOPSIS AND PROGNOSIS1
RAINFALL AND TEMPERATURES2
RAINFALL2
TEMPERATURES2
MAIZE AND OTHER CROPS3
MAIZE CROP STAGE AND CONDITION3
OTHER CROPS3
CURRENT FARMING ACTIVITY3
LIVESTOCK AND PASTURES3
WATER SITUATION3
MEDIUM-TERM OUTLOOK4
RAINFALL4
Temperature4
SOIL MOISTURE4
WIND SPEED4

HIGHLIGHTS

- Reduced rainfall received...
- > Improvement in vegetation
- Not much farming activity observed....
- Slight improvement in rainfall forecasted.....
- > Warm to hot temperatures anticipated.....
- Decrease in soil moisture expected.....

RAINFALL SYNOPSIS AND PROGNOSIS

> Synopsis - Past Ten days

Much reduced rainfall was received in most parts of the country. This drying effect is due to the current positioning of the upper level convergence over the country.

PROGNOSIS - NEXT TEN DAYS

The current positioning of the upper high over our region is expected to shift during the outlook period; thus increasing the probability of improved rainfall in some parts of the country in the next dekad.

Doc No: TEA 3/3/7/2 F-004
Revision No: 1
Effective Date: 01.07.2017
Page No: 2 of 4
Approved by:

RAINFALL AND TEMPERATURES

RAINFALL

Below average rainfall continued to be observed during the dekad (**Figure 1**). Only the western part received amounts up to 85mm while the rest of the country received below 20mm (**Map 1**).

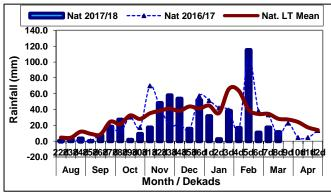
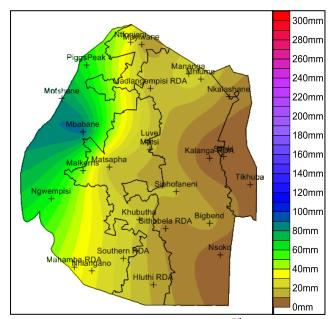


Figure 1: Rainfall distribution as 2nd dekad of March 2018



Map 1: Spatial rainfall distribution for 2nd dekad March 2018

All the Agroecological zones observed below average rainfall save for the Lubombo Plateau which observed just about average rainfall during the reporting period (**Table 1**).

Table 1: Rainfall (mm) for 2nd dekad March 2018

	HV	MV	LV	LP
2016/17	43	25	21	45
Average	54	33	27	23
2017/18	7	15	24	23
Anomaly	-47	-18	-4	0

TEMPERATURES

Warm to hot temperatures were observed throughout the country during the reporting period (Figure 2) and (Figure 3).

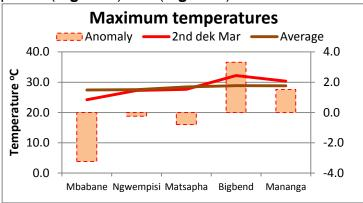


Figure 2: Minimum temperature as 2nd dekad of March 2018

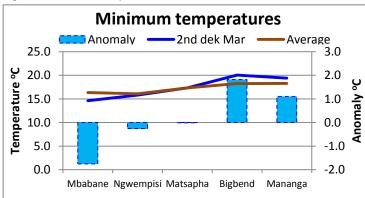


Figure 3: Maximum temperature as 2nd dekad of March 2018

Doc No: TEA 3/3/7/2 F-004
Revision No: 1
Effective Date: 01.07.2017
Page No: 3 of 4
Approved by:

MAIZE AND OTHER CROPS

MAIZE CROP STAGE AND CONDITION

Most maize crops are at reproduction to maturity stages (**Picture 1**). The crop condition is good in most places with a few affected by Fall Army Worm (FAW) (**Picture 2**).



Picture 1: Maize at Mahlalini area in the Shiselweni region



Picture 2: Maize attacked by FAW at Mantambe area in the Shiselweni region

OTHER CROPS

Most legume crops are in good condition and are in vegetative stage (**Picture 3**)



Picture 3: Beans at Sihlangwini area in the Lubombo region

CURRENT FARMING ACTIVITY

Farmers are mostly busy with legume crop management activities.

LIVESTOCK AND PASTURES

Livestock is reported to be in good condition together with rangelands as vegetation continues to improve (Image 1) and (Image 2).

WATER SITUATION

Water situation continues to improve in most major reservoirs and rivers in the country.

Doc No: TEA 3/3/7/2 F-004
Revision No: 1
Effective Date: 01.07.2017
Page No: 4 of 4
Approved by:

MEDIUM-TERM OUTLOOK

RAINFALL

Slight improvement in rainfall is forecasted for the outlook period.

TEMPERATURE

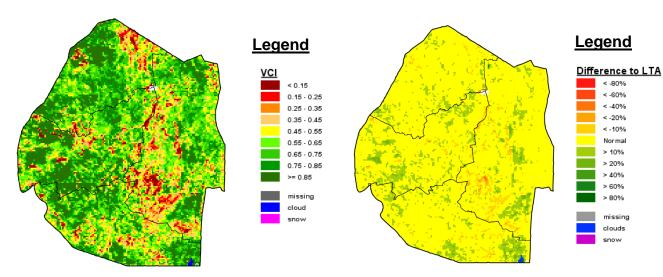
Temperatures will be warm to hot in the outlook period.

SOIL MOISTURE

A decrease in soil moistures is expected in the outlook period.

WIND SPEED

Wind will be mostly light breeze ranging between 2-3m/s.



<u>Image 1:</u> Vegetation Condition Index image (2nd Dekad March 2018) *Source: FAO-GIEWS*

<u>Image 2:</u> Vegetation Anomaly image (2nd Dekad March 2018) Source: FAO-GIEWS